





DESIGNED TO COMBINE ELEGANCE AND DURABILITY. THE CHICAGO BOOTH T-SERIES CHAIR AND BARSTOOL COLLECTION OFFERS THE VERSATILITY OF SUPERIOR MATERIALS AND THE TIMELESSNESS OF CLASSIC SEATING THAT CONFERS STYLE AND TASTEFULNESS TO ANY AMBIANCE. AVAILABLE IN BOTH STEEL AND WOOD, THE ESSENTIAL SEATING COLLECTION COMES IN A WIDE RANGE OF DESIGN OPTIONS.

BECAUSE THE T-SERIES LINE IS MADE IN THE USA, WE OFFER 28 STANDARD POWDERCOAT COLORS, AND CAN MATCH JUST ABOUT ANY OTHER COLOR UPON REQUEST. THE WOOD STAINS OFFER THE SAME FLEXIBILITY. WITH THE ABILITY TO CUSTOM MATCH. WE CAN OF COURSE UPHOLSTER ITEMS IN JUST ABOUT ANY MATERIAL YOU CHOOSE: A FEW OPTIONS ARE LISTED IN THIS CATALOG, BUT THERE ARE MANY MORE.

BOTH WOOD AND METAL T-SERIES ITEMS COMBINE TIME-HONORED QUALITY MANUFACTURING TECHNIQUES AND OUR MODERN-DAY PRODUCTION TECHNOLOGY. BECAUSE OF THIS. THEY PROVIDE A GREAT VALUE. AND ALSO FIT SEAMLESSLY IN CONTEMPORARY OR TRADITIONAL SETTINGS.

WOOD FRAMES ARE MADE FROM EUROPEAN BEECHWOOD AND USE MORTISE AND TENON CONSTRUCTION. WITH SCREW-FASTENED METAL BRACKETS TO FURTHER REINFORCE DURABILITY. METAL FRAMES ARE HEAVY-DUTY WELDED STEEL DESIGNED FOR COMMERCIAL USE.



CHICAGO BOOTH MFG — T-SERIES CHAIRS AND BARSTOOLS

T-SERIES WOOD CHAIRS AND BARSTOOLS



T-1438

| SEAT HEIGHT | 30" |
|----------------|-----|
| OVERALL HEIGHT | 44" |
| OVERALL WIDTH | 19" |
| OVERALL DEPTH | 17" |
| C.O.M. YARDS | .5 |



T-438

| SEAT HEIGHT | 19" |
|----------------|-----|
| OVERALL HEIGHT | 34" |
| OVERALL WIDTH | 21" |
| OVERALL DEPTH | 17" |
| C.O.M. YARDS | .5 |



T-1441

| SEAT HEIGHT | 30" |
|----------------|-----|
| OVERALL HEIGHT | 44" |
| OVERALL WIDTH | 19" |
| OVERALL DEPTH | 17" |
| C.O.M. YARDS | .45 |



T-441

| SEAT HEIGHT | 18" |
|----------------|-----|
| OVERALL HEIGHT | 34" |
| OVERALL WIDTH | 21" |
| OVERALL DEPTH | 17" |
| C.O.M. YARDS | .45 |

SEAT OPTIONS: WOOD OR UPHOLSTERED

STAIN OPTIONS: SEE ATTACHMENT

SEAT OPTIONS: WOOD OR UPHOLSTERED





T-1510

| SEAT HEIGHT | 30" |
|----------------|-----|
| OVERALL HEIGHT | 44" |
| OVERALL WIDTH | 18" |
| OVERALL DEPTH | 19" |
| C.O.M. YARDS | .45 |
| | |



T-510

| SEAT HEIGHT | 18" |
|----------------|-----|
| OVERALL HEIGHT | 34" |
| OVERALL WIDTH | 19" |
| OVERALL DEPTH | 19" |
| C.O.M. YARDS | .45 |



T-1519

| SEAT HEIGHT | 30" |
|----------------|-----|
| OVERALL HEIGHT | 44" |
| OVERALL WIDTH | 19" |
| OVERALL DEPTH | 17" |
| C.O.M. YARDS | .45 |
| | |



T-519

| SEAT HEIGHT | 18" |
|----------------|-----|
| OVERALL HEIGHT | 34" |
| OVERALL WIDTH | 21" |
| OVERALL DEPTH | 17" |
| C.O.M. YARDS | .45 |
| C.O.M. YARDS | .45 |

SEAT OPTIONS: WOOD OR UPHOLSTERED

STAIN OPTIONS: SEE ATTACHMENT

SEAT OPTIONS: UPHOLSTERED

T-SERIES WOOD CHAIRS AND BARSTOOLS

T-SERIES WOOD CHAIRS AND BARSTOOLS



T-1811

| SEAT HEIGHT | 31" |
|----------------|-----|
| OVERALL HEIGHT | 43" |
| OVERALL WIDTH | 18" |
| OVERALL DEPTH | 20" |
| C.O.M. YARDS | .45 |



T-811

| SEAT HEIGHT | 19" |
|----------------|-------|
| OVERALL HEIGHT | 33.5" |
| OVERALL WIDTH | 18" |
| OVERALL DEPTH | 17" |
| C.O.M. YARDS | .45 |



T-1815

| SEAT HEIGHT | 31" |
|----------------|-------|
| OVERALL HEIGHT | 43" |
| OVERALL WIDTH | 18" |
| OVERALL DEPTH | 18.5" |
| C.O.M. YARDS | .5 |



T-815

| SEAT HEIGHT | 19" |
|----------------|-------|
| OVERALL HEIGHT | 34.5" |
| OVERALL WIDTH | 19" |
| OVERALL DEPTH | 20" |
| C.O.M. YARDS | .5 |

SEAT OPTIONS: WOOD OR UPHOLSTERED

STAIN OPTIONS: SEE ATTACHMENT

SEAT OPTIONS: WOOD OR UPHOLSTERED





| SEAT HEIGHT | 31" |
|----------------|-----|
| OVERALL HEIGHT | 47" |
| OVERALL WIDTH | 19" |
| OVERALL DEPTH | 19" |
| C.O.M. YARDS | .5 |
| | |



T-817

| SEAT HEIGHT | 18.5" |
|----------------|-------|
| OVERALL HEIGHT | 35" |
| OVERALL WIDTH | 18" |
| OVERALL DEPTH | 19" |
| C.O.M. YARDS | .5 |



T-1825

| SEAT HEIGHT | 32" |
|----------------|-----|
| OVERALL HEIGHT | 45" |
| OVERALL WIDTH | 19" |
| OVERALL DEPTH | 19" |
| C.O.M. YARDS | .5 |



T-825

| SEAT HEIGHT | 19" |
|----------------|-----|
| OVERALL HEIGHT | 35" |
| OVERALL WIDTH | 19" |
| OVERALL DEPTH | 19" |
| C.O.M. YARDS | .45 |

SEAT OPTIONS: WOOD OR UPHOLSTERED

STAIN OPTIONS: SEE ATTACHMENT

SEAT OPTIONS: UPHOLSTERED

T-SERIES WOOD CHAIRS AND BARSTOOLS

T-SERIES WOOD CHAIRS AND BARSTOOLS



T-1827

| SEAT HEIGHT | 31" |
|----------------|-----|
| OVERALL HEIGHT | 45" |
| OVERALL WIDTH | 17" |
| OVERALL DEPTH | 19" |
| C.O.M. YARDS | .45 |



T-827

| SEAT HEIGHT | 19" |
|----------------|-----|
| OVERALL HEIGHT | 34" |
| OVERALL WIDTH | 17" |
| OVERALL DEPTH | 19" |
| C.O.M. YARDS | .45 |



T-1829

| SEAT HEIGHT | 31" |
|----------------|-----|
| OVERALL HEIGHT | 45" |
| OVERALL WIDTH | 17" |
| OVERALL DEPTH | 19" |
| C.O.M. YARDS | .45 |



T-829

| SEAT HEIGHT | 19" |
|----------------|-----|
| OVERALL HEIGHT | 35" |
| OVERALL WIDTH | 17" |
| OVERALL DEPTH | 19" |
| C.O.M. YARDS | .45 |

SEAT OPTIONS: WOOD OR UPHOLSTERED

STAIN OPTIONS: SEE ATTACHMENT

SEAT OPTIONS: WOOD OR UPHOLSTERED







| SEAT HEIGHT | 30" |
|----------------|-----|
| OVERALL HEIGHT | 44" |
| OVERALL WIDTH | 17" |
| OVERALL DEPTH | 19" |
| C.O.M. YARDS | .45 |

SEAT OPTIONS: WOOD OR UPHOLSTERED



T-835

| SEAT HEIGHT | 18" |
|----------------|-----|
| OVERALL HEIGHT | 34" |
| OVERALL WIDTH | 17" |
| OVERALL DEPTH | 19" |
| C.O.M. YARDS | .45 |



T-1836

| SEAT HEIGHT | 30" |
|----------------|-----|
| OVERALL HEIGHT | 44" |
| OVERALL WIDTH | 17" |
| OVERALL DEPTH | 19" |
| C.O.M. YARDS | .45 |
| | |



T-836

| SEAT HEIGHT | 18" |
|----------------|-----|
| OVERALL HEIGHT | 34" |
| OVERALL WIDTH | 21" |
| OVERALL DEPTH | 19" |
| C.O.M. YARDS | .45 |

STAIN OPTIONS: SEE ATTACHMENT SEAT OPTIONS: WOOD OR UPHOLSTERED

T-SERIES WOOD CHAIRS AND BARSTOOLS

T-SERIES WOOD CHAIRS AND BARSTOOLS



T-1868

| SEAT HEIGHT | 30" |
|----------------|-----|
| OVERALL HEIGHT | 44" |
| OVERALL WIDTH | 17" |
| OVERALL DEPTH | 21" |
| C.O.M. YARDS | .45 |



T-868

| SEAT HEIGHT | 18" |
|----------------|-----|
| OVERALL HEIGHT | 34" |
| OVERALL WIDTH | 17" |
| OVERALL DEPTH | 19" |
| C.O.M. YARDS | .45 |



T-1869

| SEAT HEIGHT | 31" |
|----------------|-----|
| OVERALL HEIGHT | 45" |
| OVERALL WIDTH | 17" |
| OVERALL DEPTH | 19" |
| C.O.M. YARDS | .45 |



T-869

| SEAT HEIGHT | 19" |
|----------------|-----|
| OVERALL HEIGHT | 35" |
| OVERALL WIDTH | 17" |
| OVERALL DEPTH | 19" |
| C.O.M. YARDS | .45 |

SEAT OPTIONS: WOOD OR UPHOLSTERED

STAIN OPTIONS: SEE ATTACHMENT

SEAT OPTIONS: WOOD OR UPHOLSTERED





T-1870

| SEAT HEIGHT | 30" |
|----------------|-----|
| OVERALL HEIGHT | 44" |
| OVERALL WIDTH | 17" |
| OVERALL DEPTH | 19" |
| C.O.M. YARDS | .45 |

SEAT OPTIONS: WOOD OR UPHOLSTERED



T-870

| SEAT HEIGHT | 18" |
|----------------|-----|
| OVERALL HEIGHT | 34" |
| OVERALL WIDTH | 17" |
| OVERALL DEPTH | 19" |
| C.O.M. YARDS | .45 |



T-1872

| SEAT HEIGHT | 30" |
|----------------|-----|
| OVERALL HEIGHT | 44" |
| OVERALL WIDTH | 18" |
| OVERALL DEPTH | 20" |
| C.O.M. YARDS | .45 |
| | |



T-872

| SEAT HEIGHT | 18" |
|----------------|-----|
| OVERALL HEIGHT | 34" |
| OVERALL WIDTH | 18" |
| OVERALL DEPTH | 22" |
| C.O.M. YARDS | .45 |

STAIN OPTIONS: SEE ATTACHMENT SEAT OPTIONS: WOOD OR UPHOLSTERED

T-SERIES WOOD CHAIRS AND BARSTOOLS

T-SERIES WOOD CHAIRS AND BARSTOOLS



T-1108

| SEAT HEIGHT | 30" |
|---------------|-----|
| OVERALL WIDTH | 22" |
| OVERALL DEPTH | 22" |
| C.O.M. YARDS | 1 |



T-1110

| SEAT HEIGHT | 30" |
|---------------|-----|
| OVERALL WIDTH | 22" |
| OVERALL DEPTH | 22" |
| C.O.M. YARDS | 1 |

SEAT OPTIONS: UPHOLSTERED STAIN OPTIONS: SEE ATTACHMENT SEAT OPTIONS: WOOD OR UPHOLSTERED









T-1540

| SEAT HEIGHT | 30" |
|----------------|-------|
| OVERALL HEIGHT | 43.5" |
| OVERALL WIDTH | 17" |
| OVERALL DEPTH | 17" |
| C.O.M. YARDS | .45 |

T-540

| SEAT HEIGHT | 18" |
|----------------|-----|
| OVERALL HEIGHT | 32" |
| OVERALL WIDTH | 17" |
| OVERALL DEPTH | 17" |
| C.O.M. YARDS | .45 |

T-1541

| SEAT HEIGHT | 30" |
|----------------|-------|
| OVERALL HEIGHT | 43.5" |
| OVERALL WIDTH | 17" |
| OVERALL DEPTH | 17" |
| C.O.M. YARDS | .45 |

T-541

| SEAT HEIGHT | 18" |
|----------------|-----|
| OVERALL HEIGHT | 32" |
| OVERALL WIDTH | 17* |
| OVERALL DEPTH | 17" |
| C.O.M. YARDS | .45 |

SEAT OPTIONS: WOOD OR UPHOLSTERED — FRAME METAL/SEAT STAIN COLORS: SEE ATTACHMENTS



T-1575

| SEAT HEIGHT | 30" |
|----------------|-------|
| OVERALL HEIGHT | 43.5" |
| OVERALL WIDTH | 17" |
| OVERALL DEPTH | 17" |
| C.O.M. YARDS | .45 |



T-575

| SEAT HEIGHT | 18" |
|----------------|-----|
| OVERALL HEIGHT | 32" |
| OVERALL WIDTH | 17" |
| OVERALL DEPTH | 17" |
| C.O.M. YARDS | .45 |



T-1617

| SEAT HEIGHT | 30" |
|----------------|-------|
| OVERALL HEIGHT | 43.5" |
| OVERALL WIDTH | 17" |
| OVERALL DEPTH | 17" |



T-617

| SEAT HEIGHT | 18" |
|----------------|-----|
| OVERALL HEIGHT | 32" |
| OVERALL WIDTH | 17" |
| OVERALL DEPTH | 17" |

SEAT OPTIONS: WOOD OR UPHOLSTERED — FRAME METAL/SEAT STAIN COLORS: SEE ATTACHMENTS

SEAT OPTIONS: WOOD — FRAME METAL/SEAT STAIN COLORS: SEE ATTACHMENTS





| SEAT HEIGHT | 30" |
|----------------|-------|
| OVERALL HEIGHT | 43.5" |
| OVERALL WIDTH | 17" |
| OVERALL DEPTH | 17" |



T-618

| SEAT HEIGHT | 18" |
|----------------|-----|
| OVERALL HEIGHT | 32" |
| OVERALL WIDTH | 17" |
| OVERALL DEPTH | 17" |



T-1620

| SEAT HEIGHT | 30" |
|----------------|-------|
| OVERALL HEIGHT | 43.5" |
| OVERALL WIDTH | 17" |
| OVERALL DEPTH | 17" |
| C.O.M. YARDS | .45 |
| | |



T-620

| SEAT HEIGHT | 18" |
|----------------|-----|
| OVERALL HEIGHT | 32" |
| OVERALL WIDTH | 17* |
| OVERALL DEPTH | 17" |
| C.O.M. YARDS | .45 |

SEAT OPTIONS: WOOD — FRAME METAL: SEE ATTACHMENT — WOOD STAIN: MANITOBA MAPLE

SEAT OPTIONS: WOOD OR UPHOLSTERED — FRAME METAL/SEAT STAIN COLORS: SEE ATTACHMENTS





T-595

| SEAT HEIGHT | 18" |
|----------------|-----|
| OVERALL HEIGHT | 34" |
| OVERALL WIDTH | 18" |
| OVERALL DEPTH | 18" |

T-593

| SEAT HEIGHT | 18" |
|---------------|-----|
| OVERALL WIDTH | 16" |
| OVERALL DEPTH | 16" |
| | |

T-596

| SEAT HEIGHT | 18" |
|----------------|-----|
| OVERALL HEIGHT | 29" |
| OVERALL WIDTH | 21" |
| OVERALL DEPTH | 21" |

T-1594

| SEAT HEIGHT | 30" |
|----------------|-----|
| OVERALL HEIGHT | 32" |
| OVERALL WIDTH | 17" |
| OVERALL DEPTH | 17" |
| | |

T-1593

| SEAT HEIGHT | 30" |
|---------------|-----|
| OVERALL WIDTH | 17" |
| OVERALL DEPTH | 17" |
| | |

T-1595

| SEAT HEIGHT | 30" |
|----------------|-----|
| OVERALL HEIGHT | 46" |
| OVERALL WIDTH | 18" |
| OVERALL DEPTH | 19" |

FRAME METAL COLORS: SEE ATTACHMENT

FRAME METAL COLORS: SEE ATTACHMENT





T-1625

| SEAT HEIGHT | 30" |
|----------------|-------|
| OVERALL HEIGHT | 43.5" |
| OVERALL WIDTH | 17* |
| OVERALL DEPTH | 17" |
| C.O.M. YARDS | 1.5 |
| | |

T-625

| SEAT HEIGHT | 18" |
|----------------|-----|
| OVERALL HEIGHT | 32" |
| OVERALL WIDTH | 17" |
| OVERALL DEPTH | 17* |
| C.O.M. YARDS | 1.5 |
| | |



T-1749

| SEAT HEIGHT | 30" |
|----------------|-------|
| OVERALL HEIGHT | 43.5" |
| OVERALL WIDTH | 17* |
| OVERALL DEPTH | 17" |
| | |



T-749

| SEAT HEIGHT | 18" |
|----------------|-----|
| OVERALL HEIGHT | 32" |
| OVERALL WIDTH | 17" |
| OVERALL DEPTH | 17" |

SEAT OPTIONS: WOOD — FRAME METAL/SEAT STAIN COLORS: SEE ATTACHMENTS



T-1715

| SEAT HEIGHT | 30" |
|----------------|-------|
| OVERALL HEIGHT | 43.5" |
| OVERALL WIDTH | 17" |
| OVERALL DEPTH | 17" |
| C.O.M. YARDS | .45 |



T-715

| SEAT HEIGHT | 18" |
|----------------|-----|
| OVERALL HEIGHT | 32" |
| OVERALL WIDTH | 17" |
| OVERALL DEPTH | 17" |
| C.O.M. YARDS | .45 |

BACK OPTIONS









CUSTOM ETCHINGS AND CUTOUTS AVAILABLE!



SWIVEL!





| SEAT HEIGHT | 30" |
|----------------|-------|
| OVERALL HEIGHT | 43.5" |
| OVERALL WIDTH | 17" |
| OVERALL DEPTH | 17" |
| C.O.M. YARDS | .45 |

NESTING!



T-N715

| SEAT HEIGHT | 18" |
|----------------|-----|
| OVERALL HEIGHT | 32" |
| OVERALL WIDTH | 17" |
| OVERALL DEPTH | 17" |
| C.O.M. YARDS | .45 |
| | |

BACK OPTIONS





SSEAT OPTIONS: WOOD OR UPHOLSTERED — FRAME METAL/SEAT STAIN COLORS: SEE ATTACHMENTS



T-1703

| SEAT HEIGHT | 30" |
|----------------|-------|
| OVERALL HEIGHT | 43.5" |
| OVERALL WIDTH | 17" |
| OVERALL DEPTH | 17" |
| C.O.M. YARDS | .45 |



T-703

| SEAT HEIGHT | 18" |
|----------------|-----|
| OVERALL HEIGHT | 32" |
| OVERALL WIDTH | 17" |
| OVERALL DEPTH | 17" |
| C.O.M. YARDS | .45 |
| | |

SWIVEL!



T-W703

| SEAT HEIGHT | 30" |
|----------------|-------|
| OVERALL HEIGHT | 43.5" |
| OVERALL WIDTH | 17" |
| OVERALL DEPTH | 17" |
| C.O.M. YARDS | .45 |

NESTING!



T-N703

| 18" |
|-----|
| 32" |
| 17" |
| 17" |
| .45 |
| |

SEAT OPTIONS: WOOD OR UPHOLSTERED — FRAME METAL/SEAT STAIN COLORS: SEE ATTACHMENTS







| SEAT HEIGHT | 30" |
|----------------|-------|
| OVERALL HEIGHT | 43.5" |
| OVERALL WIDTH | 17" |
| OVERALL DEPTH | 17" |
| C.O.M. YARDS | .45 |



T-704

| SEAT HEIGHT | 18" |
|----------------|-----|
| OVERALL HEIGHT | 32" |
| OVERALL WIDTH | 17" |
| OVERALL DEPTH | 17" |
| C.O.M. YARDS | .45 |





CUSTOM CUTOUTS AVAILABLE!



T-W704

| SEAT HEIGHT | 30" |
|----------------|-------|
| OVERALL HEIGHT | 43.5" |
| OVERALL WIDTH | 17" |
| OVERALL DEPTH | 17" |
| C.O.M. YARDS | .45 |
| | |

NESTING!



T-N704

| SEAT HEIGHT | 18" |
|----------------|-----|
| OVERALL HEIGHT | 32" |
| OVERALL WIDTH | 17" |
| OVERALL DEPTH | 17" |
| C.O.M. YARDS | .45 |



T-1708

| SEAT HEIGHT | 30" |
|----------------|-------|
| OVERALL HEIGHT | 43.5" |
| OVERALL WIDTH | 17" |
| OVERALL DEPTH | 17" |
| C.O.M. YARDS | .45 |



T-708

| SEAT HEIGHT | 18" |
|----------------|-----|
| OVERALL HEIGHT | 32" |
| OVERALL WIDTH | 17" |
| OVERALL DEPTH | 17" |
| C.O.M. YARDS | .45 |

SWIVEL!



T-W708

| SEAT HEIGHT | 30" |
|----------------|-------|
| OVERALL HEIGHT | 43.5" |
| OVERALL WIDTH | 17" |
| OVERALL DEPTH | 17" |
| C.O.M. YARDS | .45 |
| | |

NESTING!



T-N708

| SEAT HEIGHT | 18" |
|----------------|-----|
| OVERALL HEIGHT | 32" |
| OVERALL WIDTH | 17" |
| OVERALL DEPTH | 17" |
| C.O.M. YARDS | .45 |

SEAT OPTIONS: WOOD OR UPHOLSTERED — FRAME METAL/SEAT STAIN COLORS: SEE ATTACHMENTS





| SEAT HEIGHT | 30" |
|----------------|-------|
| OVERALL HEIGHT | 43.5" |
| OVERALL WIDTH | 17" |
| OVERALL DEPTH | 17" |
| C.O.M. YARDS | .45 |



T-709

| SEAT HEIGHT | 18" |
|----------------|-----|
| OVERALL HEIGHT | 32" |
| OVERALL WIDTH | 17" |
| OVERALL DEPTH | 17" |
| C.O.M. YARDS | .45 |



T-T709

| SEAT HEIGHT | 19" |
|----------------|-----|
| OVERALL HEIGHT | 36" |
| OVERALL WIDTH | 17" |
| OVERALL DEPTH | 17" |
| C.O.M. YARDS | .45 |





T-W709

| SEAT HEIGHT | 30" |
|----------------|-------|
| OVERALL HEIGHT | 43.5" |
| OVERALL WIDTH | 17" |
| OVERALL DEPTH | 17" |
| C.O.M. YARDS | .45 |



T-N709

| SEAT HEIGHT | 18" |
|----------------|-----|
| OVERALL HEIGHT | 32" |
| OVERALL WIDTH | 17" |
| OVERALL DEPTH | 17" |
| C.O.M. YARDS | .45 |











T-1710

| SEAT HEIGHT | 30" |
|----------------|-------|
| OVERALL HEIGHT | 43.5" |
| OVERALL WIDTH | 17" |
| OVERALL DEPTH | 17* |
| C.O.M. YARDS | .45 |

T-710

| SEAT HEIGHT | 18" |
|----------------|-----|
| OVERALL HEIGHT | 32" |
| OVERALL WIDTH | 17" |
| OVERALL DEPTH | 17" |
| C.O.M. YARDS | .45 |

T-T710

| SEAT HEIGHT | 19" |
|----------------|-----|
| OVERALL HEIGHT | 36" |
| OVERALL WIDTH | 17" |
| OVERALL DEPTH | 17" |
| C.O.M. YARDS | .45 |
| | |

T-W710

| SEAT HEIGHT | 30" |
|----------------|-------|
| OVERALL HEIGHT | 43.5" |
| OVERALL WIDTH | 17" |
| OVERALL DEPTH | 17" |
| C.O.M. YARDS | .45 |
| | |

T-N710

| SEAT HEIGHT | 18" |
|----------------|-----|
| OVERALL HEIGHT | 32" |
| OVERALL WIDTH | 17" |
| OVERALL DEPTH | 17" |
| C.O.M. YARDS | .45 |

SEAT OPTIONS: WOOD OR UPHOLSTERED — FRAME METAL/SEAT STAIN COLORS: SEE ATTACHMENTS





| SEAT HEIGHT | 30" |
|----------------|-------|
| OVERALL HEIGHT | 43.5" |
| OVERALL WIDTH | 17" |
| OVERALL DEPTH | 17" |
| C.O.M. YARDS | .45 |



T-714

| SEAT HEIGHT | 18" |
|----------------|-----|
| OVERALL HEIGHT | 32" |
| OVERALL WIDTH | 17" |
| OVERALL DEPTH | 17" |
| C.O.M. YARDS | .45 |





T-W714

| SEAT HEIGHT | 30" |
|----------------|-------|
| OVERALL HEIGHT | 43.5" |
| OVERALL WIDTH | 17" |
| OVERALL DEPTH | 17" |
| C.O.M. YARDS | .45 |

NESTING!



T-N714

| SEAT HEIGHT | 18" |
|---------------|--------|
| OVERALL HEIGH | IT 32" |
| OVERALL WIDT | H 17" |
| OVERALL DEPT | H 17" |
| C.O.M. YARDS | .45 |









T-1716

| SEAT HEIGHT | 30" |
|----------------|-------|
| OVERALL HEIGHT | 43.5" |
| OVERALL WIDTH | 17* |
| OVERALL DEPTH | 17* |
| C.O.M. YARDS | .45 |

T-716

| SEAT HEIGHT | 18" |
|----------------|-----|
| OVERALL HEIGHT | 32" |
| OVERALL WIDTH | 17" |
| OVERALL DEPTH | 17" |
| C.O.M. YARDS | .45 |

T-T716

| SEAT HEIGHT | 19" |
|----------------|-----|
| OVERALL HEIGHT | 36" |
| OVERALL WIDTH | 17" |
| OVERALL DEPTH | 17" |
| C.O.M. YARDS | .45 |
| | |

T-W716

| 30" |
|------|
| 3.5" |
| 17" |
| 17" |
| 45 |
| |

T-N716

| SEAT HEIGHT | 18" |
|----------------|-----|
| OVERALL HEIGHT | 32" |
| OVERALL WIDTH | 17* |
| OVERALL DEPTH | 17" |
| C.O.M. YARDS | .45 |

SEAT OPTIONS: WOOD OR UPHOLSTERED — FRAME METAL/SEAT STAIN COLORS: SEE ATTACHMENTS





| SEAT HEIGHT | 30" |
|----------------|-------|
| OVERALL HEIGHT | 43.5" |
| OVERALL WIDTH | 17" |
| OVERALL DEPTH | 17" |
| C.O.M. YARDS | .45 |



T-729

| SEAT HEIGHT | 18" |
|----------------|-----|
| OVERALL HEIGHT | 32" |
| OVERALL WIDTH | 17* |
| OVERALL DEPTH | 17" |
| C.O.M. YARDS | .45 |





T-W729

| SEAT HEIGHT | 30" |
|----------------|-------|
| OVERALL HEIGHT | 43.5" |
| OVERALL WIDTH | 17* |
| OVERALL DEPTH | 17" |
| C.O.M. YARDS | .45 |

NESTING!



T-N729

| SEAT HEIGHT | 18" |
|----------------|-----|
| OVERALL HEIGHT | 32" |
| OVERALL WIDTH | 17" |
| OVERALL DEPTH | 17" |
| C.O.M. YARDS | .45 |



SWIVEL!







T-1736

| SEAT HEIGHT | 30" |
|----------------|-------|
| OVERALL HEIGHT | 43.5" |
| OVERALL WIDTH | 17" |
| OVERALL DEPTH | 17" |
| C.O.M. YARDS | .45 |

T-W736

| SEAT HEIGHT | 30" |
|----------------|-------|
| OVERALL HEIGHT | 43.5" |
| OVERALL WIDTH | 17" |
| OVERALL DEPTH | 17* |
| C.O.M. YARDS | .45 |

T-736

| SEAT HEIGHT | 18" |
|----------------|-----|
| OVERALL HEIGHT | 32" |
| OVERALL WIDTH | 17" |
| OVERALL DEPTH | 17" |
| C.O.M. YARDS | .45 |

T-1741

| SEAT HEIGHT | 30" |
|----------------|-------|
| OVERALL HEIGHT | 43.5* |
| OVERALL WIDTH | 17" |
| OVERALL DEPTH | 17" |
| C.O.M. YARDS | .5 |

T-741

| SEAT HEIGHT | 18" |
|----------------|-----|
| OVERALL HEIGHT | 32" |
| OVERALL WIDTH | 17" |
| OVERALL DEPTH | 17" |
| C.O.M. YARDS | .5 |

SEAT OPTIONS: WOOD OR UPHOLSTERED — FRAME METAL/SEAT STAIN COLORS: SEE ATTACHMENTS



T-1745

| SEAT HEIGHT | 30" |
|----------------|-------|
| OVERALL HEIGHT | 43.5" |
| OVERALL WIDTH | 17" |
| OVERALL DEPTH | 17" |
| C.O.M. YARDS | .45 |



T-745

| SEAT HEIGHT | 18" |
|----------------|-----|
| OVERALL HEIGHT | 32" |
| OVERALL WIDTH | 17" |
| OVERALL DEPTH | 17" |
| C.O.M. YARDS | .45 |





T-W745

| SEAT HEIGHT | 30" |
|----------------|-------|
| OVERALL HEIGHT | 43.5" |
| OVERALL WIDTH | 17" |
| OVERALL DEPTH | 17" |
| C.O.M. YARDS | .45 |

NESTING!



T-N745

| SEAT HEIGHT | 18" |
|----------------|-----|
| OVERALL HEIGHT | 32" |
| OVERALL WIDTH | 17" |
| OVERALL DEPTH | 17" |
| C.O.M. YARDS | .45 |



T-1720

| SEAT HEIGHT | 30" |
|----------------|-------|
| OVERALL HEIGHT | 43.5" |
| OVERALL WIDTH | 17" |
| OVERALL DEPTH | 17" |
| C.O.M. YARDS | .45 |



T-720

| SEAT HEIGHT | 18" |
|----------------|-----|
| OVERALL HEIGHT | 32" |
| OVERALL WIDTH | 17" |
| OVERALL DEPTH | 17" |
| C.O.M. YARDS | .45 |



T-1746

| SEAT HEIGHT | 30" |
|----------------|-------|
| OVERALL HEIGHT | 43.5" |
| OVERALL WIDTH | 17" |
| OVERALL DEPTH | 17" |



T-746

| SEAT HEIGHT | 18" |
|----------------|-----|
| OVERALL HEIGHT | 32" |
| OVERALL WIDTH | 17" |
| OVERALL DEPTH | 17" |

SEAT OPTIONS: WOOD OR UPHOLSTERED — FRAME METAL/SEAT STAIN COLORS: SEE ATTACHMENTS

SEAT OPTIONS: UPHOLSTERED — FRAME METAL/STAIN COLORS: SEE ATTACHMENTS



T-1747

| SEAT HEIGHT | 30" |
|----------------|-------|
| OVERALL HEIGHT | 43.5" |
| OVERALL WIDTH | 17" |
| OVERALL DEPTH | 17" |
| C.O.M. YARDS | .45 |



T-747

| SEAT HEIGHT | 18" |
|----------------|-----|
| OVERALL HEIGHT | 32" |
| OVERALL WIDTH | 17" |
| OVERALL DEPTH | 17" |
| C.O.M. YARDS | .45 |





T-W747

| SEAT HEIGHT | 30" |
|----------------|-------|
| OVERALL HEIGHT | 43.5" |
| OVERALL WIDTH | 17" |
| OVERALL DEPTH | 17* |
| C.O.M. YARDS | .45 |

NESTING!



T-N747

| SEAT HEIGHT | 18" |
|----------------|-----|
| OVERALL HEIGHT | 32" |
| OVERALL WIDTH | 17" |
| OVERALL DEPTH | 17" |
| C.O.M. YARDS | .45 |



T-1766

| SEAT HEIGHT | 30" |
|----------------|-------|
| OVERALL HEIGHT | 43.5" |
| OVERALL WIDTH | 17" |
| OVERALL DEPTH | 17" |
| C.O.M. YARDS | .45 |



T-766

| SEAT HEIGHT | 18" |
|----------------|-----|
| OVERALL HEIGHT | 32" |
| OVERALL WIDTH | 17" |
| OVERALL DEPTH | 17" |
| C.O.M. YARDS | .45 |





T-W766

| SEAT HEIGHT | 30" |
|----------------|-------|
| OVERALL HEIGHT | 43.5" |
| OVERALL WIDTH | 17" |
| OVERALL DEPTH | 17" |
| C.O.M. YARDS | .45 |

NESTING!



T-N766

| SEAT HEIGHT | 18" |
|----------------|-----|
| OVERALL HEIGHT | 32" |
| OVERALL WIDTH | 17" |
| OVERALL DEPTH | 17" |
| C.O.M. YARDS | .45 |









T-1117

| SEAT HEIGHT | 30" |
|---------------|-----|
| OVERALL WIDTH | 15" |
| OVERALL DEPTH | 15" |
| C.O.M. YARDS | .45 |



CUSTOM LOGO ETCHING AVAILABLE!

T-W117

| SEAT HEIGHT | 30" |
|---------------|-----|
| OVERALL WIDTH | 15" |
| OVERALL DEPTH | 15" |
| C.O.M. YARDS | .45 |

SEAT OPTIONS: WOOD OR UPHOLSTERED — FRAME METAL/SEAT STAIN COLORS: SEE ATTACHMENTS

SEAT OPTIONS: WOOD OR UPHOLSTERED — FRAME METAL/SEAT STAIN COLORS: SEE ATTACHMENTS






T-1174

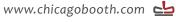
| SEAT HEIGHT | 30" |
|---------------|-----|
| OVERALL WIDTH | 17" |
| OVERALL DEPTH | 17" |
| C.O.M. YARDS | .45 |

SEAT OPTIONS: WOOD OR UPHOLSTERED — FRAME METAL/SEAT STAIN COLORS: SEE ATTACHMENTS

T-SERIES STANDARD METAL POWDERCOAT COLORS



The colors represented in the catalog may differ slightly from the actual colors/materials. Physical samples are available upon request.




The colors represented in the catalog may differ slightly from the actual colors/materials. Physical samples are available upon request.



T-SERIES GRADE 2 VINYL COLORS

T-SERIES GRADE 4 VINYL COLORS



The colors represented in the catalog may differ slightly from the actual colors/materials. Physical samples are available upon request.



T-SERIES STAIN OPTIONS



www.chicagobooth.com 773.378.8400